



2023 Interim Results

For the six months ended 30 June 2023

3 August 2023 – Hong Kong

Forward Looking Statements

This presentation may contain "forward-looking statements" that are not historical in nature. These forward-looking statements, which include, without limitation, statements regarding PCCW's future results of operations, financial condition or business prospects, are based on the current beliefs, assumptions, expectations, estimates, and projections of the directors and management of PCCW about the business, the industry and the markets in which PCCW operates. These statements are not guarantees of future performance and are subject to risks, uncertainties and other factors, some of which are beyond PCCW's control and are difficult to predict. Actual results could differ materially from those expressed, implied or forecasted in these forward-looking statements for a variety of factors

Business Overview

Susanna Hui

Acting Group Managing Director & Group Chief Financial Officer

Diversified Portfolio of Leading Media and Telecom Businesses

OTT Business

- Leading video streaming platform in Southeast Asia
- Sustained growth in MAU and paid subscribers
- Strategic partnership with CANAL+ to fuel further growth

Free TV & Related Business

- Steady performance with robust content line-up in 2H 2023
- Driving growth and exposure in our content production, artiste management and event businesses



HKT - the CMT leader in Hong Kong

- Leveraging HKT's position as the only quad play service provider in Hong Kong to enhance its offering of voice, broadband, mobile and content to customers
- Integrating content and experiences into HKT's digital ecosystem to enrich the customer's online and, in the future, virtual experience
- Contributing stable dividend stream to PCCW Group

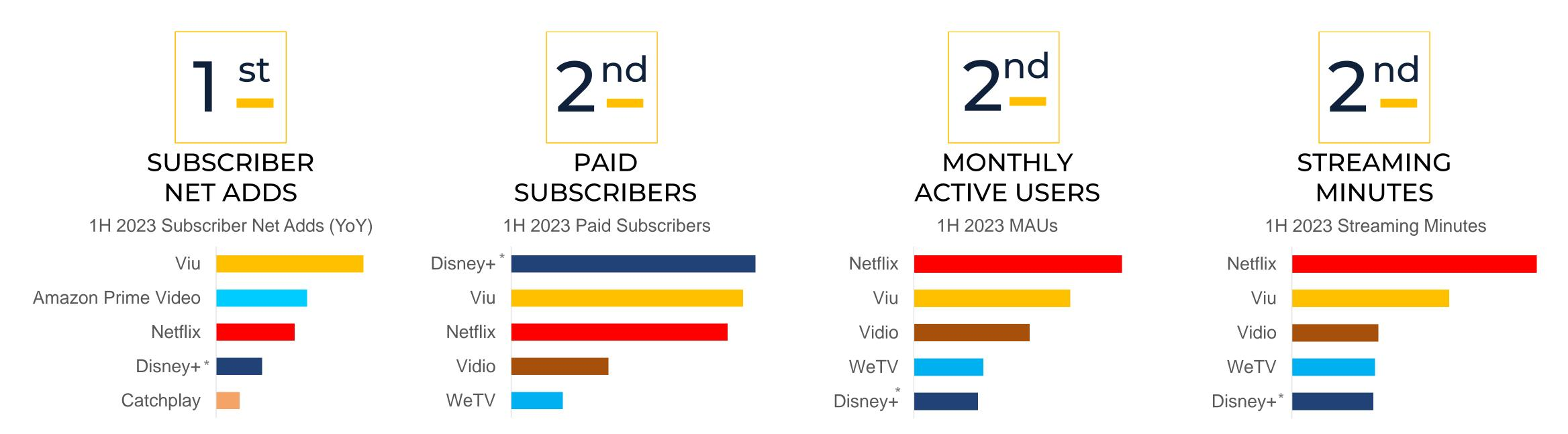


OTT Business

Viu Continues To Be A Leading Video Streaming Platform in SEA



Achieved +30% YoY revenue growth



- No. 1 in subscriber net adds
- No. 2 in paid subscribers
- No. 2 in MAUs
- No. 2 by streaming minutes in Q2 2023 for the 13th consecutive quarter**

Source: Media Partners Asia AMPD Online Video Consumer Insights Q2 2023 (covers Indonesia, Malaysia, Thailand, the Philippines and Singapore)

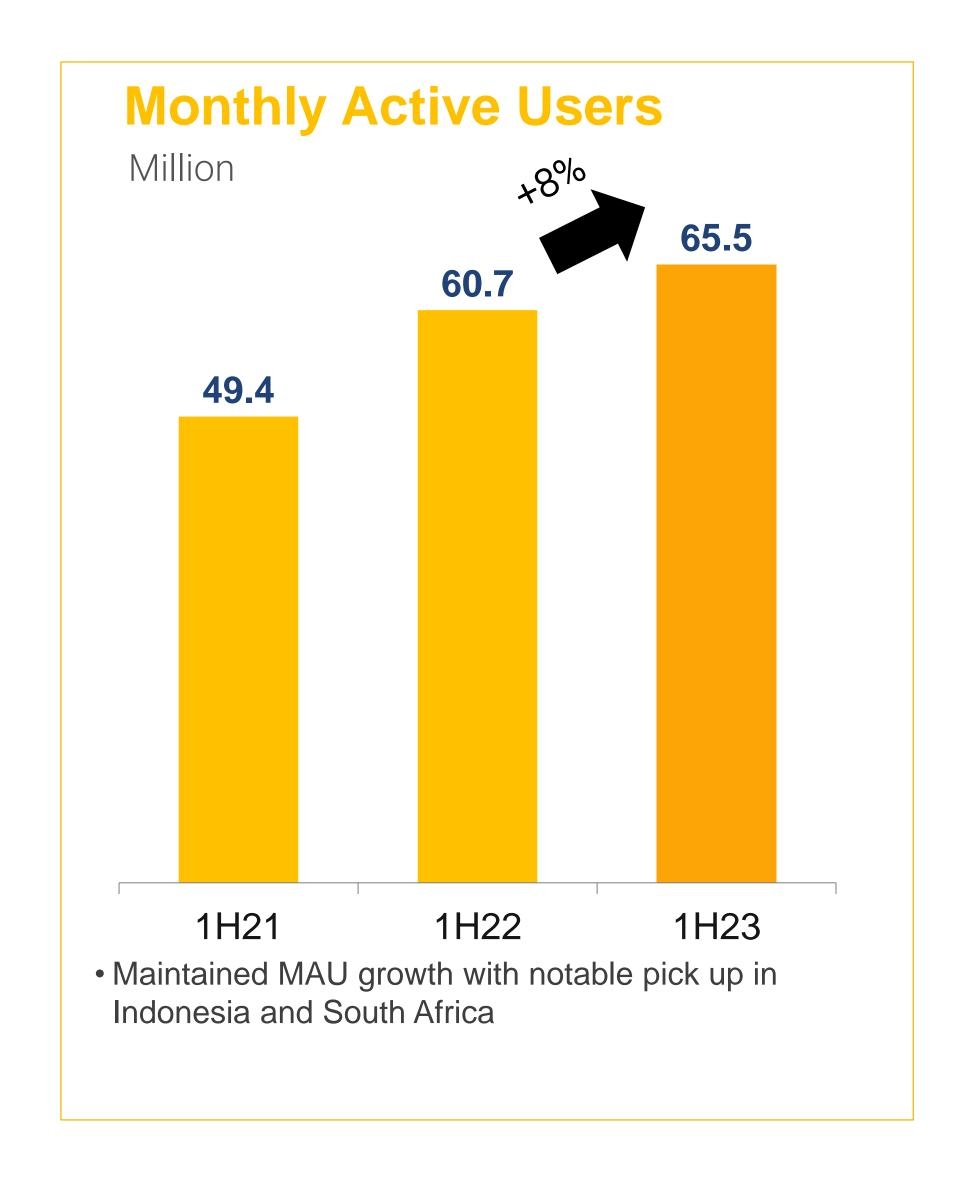
- 1. Amongst major video streaming platforms including Netflix, Disney+ Hotstar*, iQIYI, Vidio, We TV, excluding YouTube and Tiktok; also excludes authenticated services and smaller platforms
- 2. MAU measurement approach has changed from establishment survey to passive panel in Q2 2023.
- 3. Research period for paid subs and MAU: Apr Jun 2023. For streaming minutes research period H1 2023. Sample size for establishment survey and passive measurement are 30,549 and ~13,890 respectively

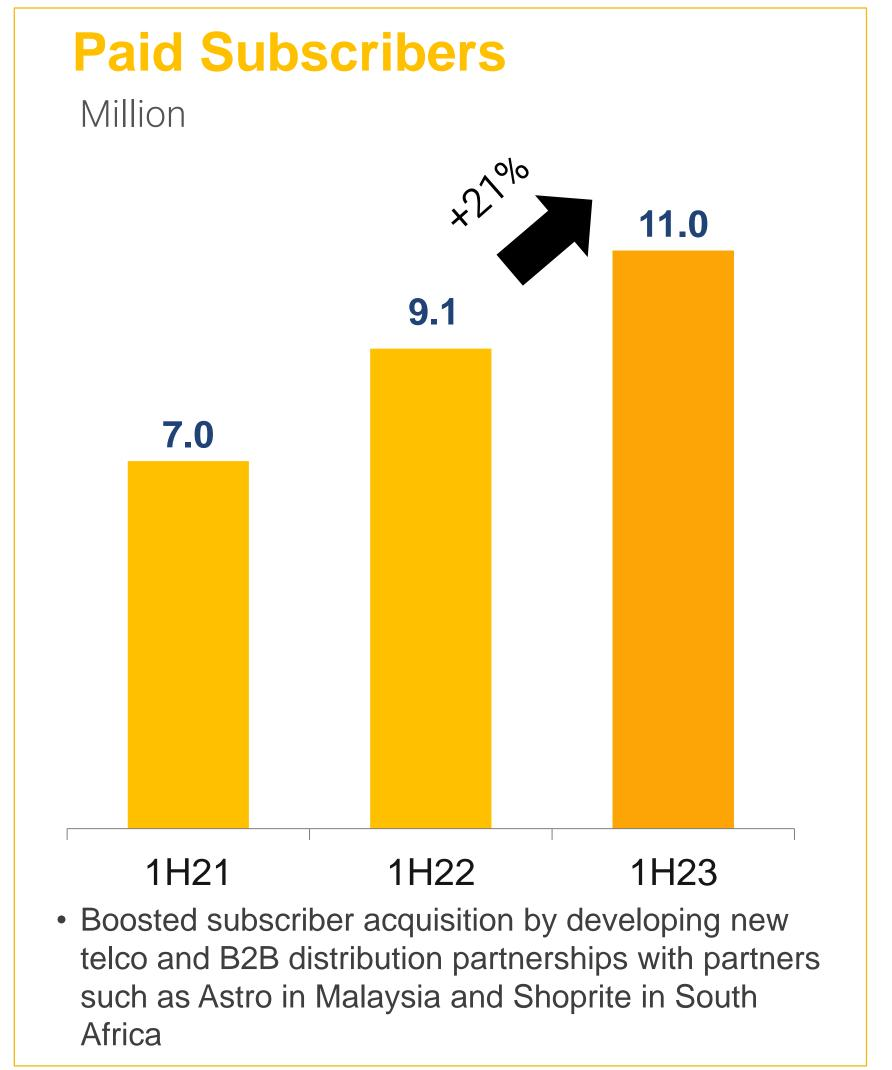
^{*}Incl Disney+ Hotstar

^{**} Streaming minutes measurement has only been introduced for 13 quarters

Sustained Growth In Both MAUs And Paid Subscribers







Balance Of Regional And Localised Viu Original Content



• 4 Korean Viu Originals & 6 localised Viu Originals for Thailand, Malaysia, Indonesia markets launched in H1 2023

• Diverse genres to suit different audiences and support robust SVOD and AVOD businesses

Korean Viu Originals



Taxi Driver 2

H1 Flagship Korean Viu Original Series

1st

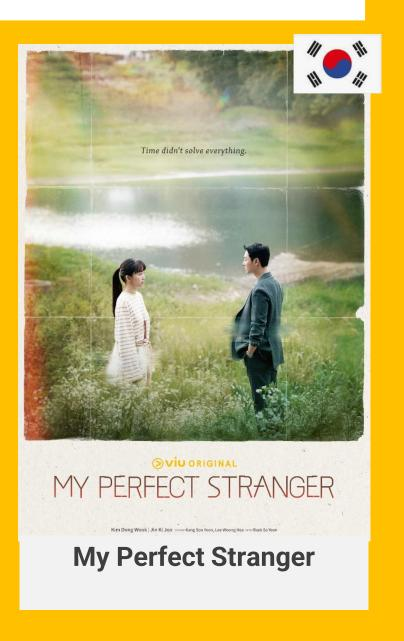
Top in ALL Viu markets

9 consecutive weeks⁺

- ✓ Continuing the momentum of 22 Q4 big hit **Reborn Rich**
- ✓ Loyal Viu fans from Season 1
- ✓ Syndication rights to markets in Southeast Asia & Taiwan







Local Viu Originals



Married Ex Boyfriend

Top 1 in Indonesia*



Nenek Bongkok Tiga

Top 3 in Malaysia#



Return Man

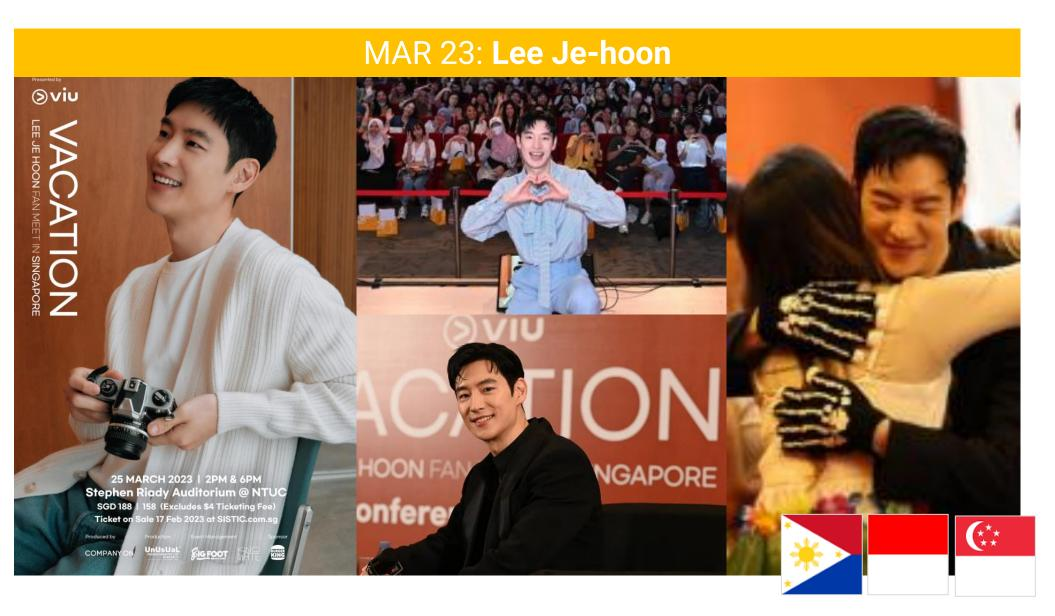
Top 8 in Thailand[^]

8

Viu Scream Dates / Live Events

- Live events/experiences bringing cast closer to the fans and creating new revenue streams
- Officially launched in March following the success of Taxi Driver 2
- ✓ Pent-up demand for live experiences and events

- ✓ Extend the Viu branded experiences and enhance customer loyalty
- Creating additional digital content, driving deeper engagement & sponsorship revenue







Partners/Sponsors:



SISTIC

SAMSUNG
Galaxy Z Fold4 | Z Flip4 5G















Forged Strategic Partnership With CANAL+ To Accelerate Growth



Strategic Partnership with CANAL+ Completed in June 2023

- CANAL+, a leading global media and entertainment group, will become a significant minority shareholder in Viu for an aggregate investment of US\$300 million
- Affirmation of Viu's leading position in the video streaming markets spanning Asia, the Middle East and South Africa
- To accelerate Viu's growth by drawing on Canal+'s global strength through collaboration in premium content productions, global IPs and distribution network
- Expanding global market reach for Viu to accelerate the growth of user base, engagement and monetization
- Prospect of global synergies with Canal+'s existing operations in specific markets

Combined Strength of PCCW and CANAL+ Behind Viu
Unleashing the potential of the Viu business at scale and to create further value for our shareholders



Free TV & Related Business

Steady Performance With Robust Content Lineup in 2H



1H Overview

- Stable advertising revenue and expanded artiste management and eventsrelated revenues from increased involvement of our artistes in films, music and endorsement opportunities
- Key highlights during the period:
 - ViuTV maintained an average monthly reach of over 60% of Hong Kong TV audience¹
 - ViuTV sustained average daily viewing time spent during prime time at 60 mins²
 - ViuTV digital platform saw a 14% increase YOY to reach over 3 million registered members³
 - Strong advertising spend in restaurants, beauty, slimming & fitness sectors as social restrictions lifted

Key Programs in 1H 2023



King Maker V





No One Lies


41st Hong Kong Film Awards

2H Program Highlights



Be On Game **廖戰**S3

The highly-anticipated third season of our successful game show, featuring the full team of the Six Plastics! The new season will be more exciting than the last, with thrilling challenges and hilarious moments that will have our audience wanting more.



Shiny Summer 全星暑假

Shiny Summer, the ultimate game show experience featuring all the stars of ViuTV. Over the course of five consecutive weeks, each day will feature a different boy or girl group taking the stage and showcasing their unique talents and personalities.



Business Proposal (HK Version) 社內相親

Hong Kong version of the popular Korean drama starring key cast members including Anson, Edan, Shirley and Hanna with our fresh and unique spin to the original.



Sparks 冰上火花

A thrilling ice-hockey story that will inspire and captivate viewers. Starring Ian, Lokman, and Ashley, this drama follows the journey of a young man as he strives to fulfill his dreams, with all the triumphs and challenges that come with it.

² Source: CSM Media Research HKTAM (ViuTV + ViuTVsix) from 01 Jan – 30 Jun 2023 (18:55-24:05)

Driving Growth And Exposure in Hong Kong and Beyond



CONTENT.





Continued to produce popular and quality programs for ViuTV, including "Beyond The Common Ground (和解在後)" and "King Maker S5 (全民造星∀)"



Distributed "Mad Fate (命案)" to 2 overseas markets with 7 more in discussion; also featured as the opening film of HK International Film Festival and invited to screen across various international festivals




Distributed content across Asia, North America, and a new market - Australia - and confirmed first overseas simulcast for the King Maker series

TALENT.





Received nominations at the HK Film Awards and featured in box office record-breaking films including "A Guilty Conscience (毒舌大狀)" and "Over My Dead Body (死屍死時四十四)"



Increased exposure on local and overseas platforms, including the "One Love Asia Festival", "HKT x WESTK POPFEST" and popular Japanese YouTube channel - "THE FIRST TAKE"

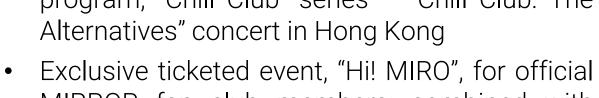


Increased collaborations with overseas talents including Alan Walker and Damian Lillard

EVENT.

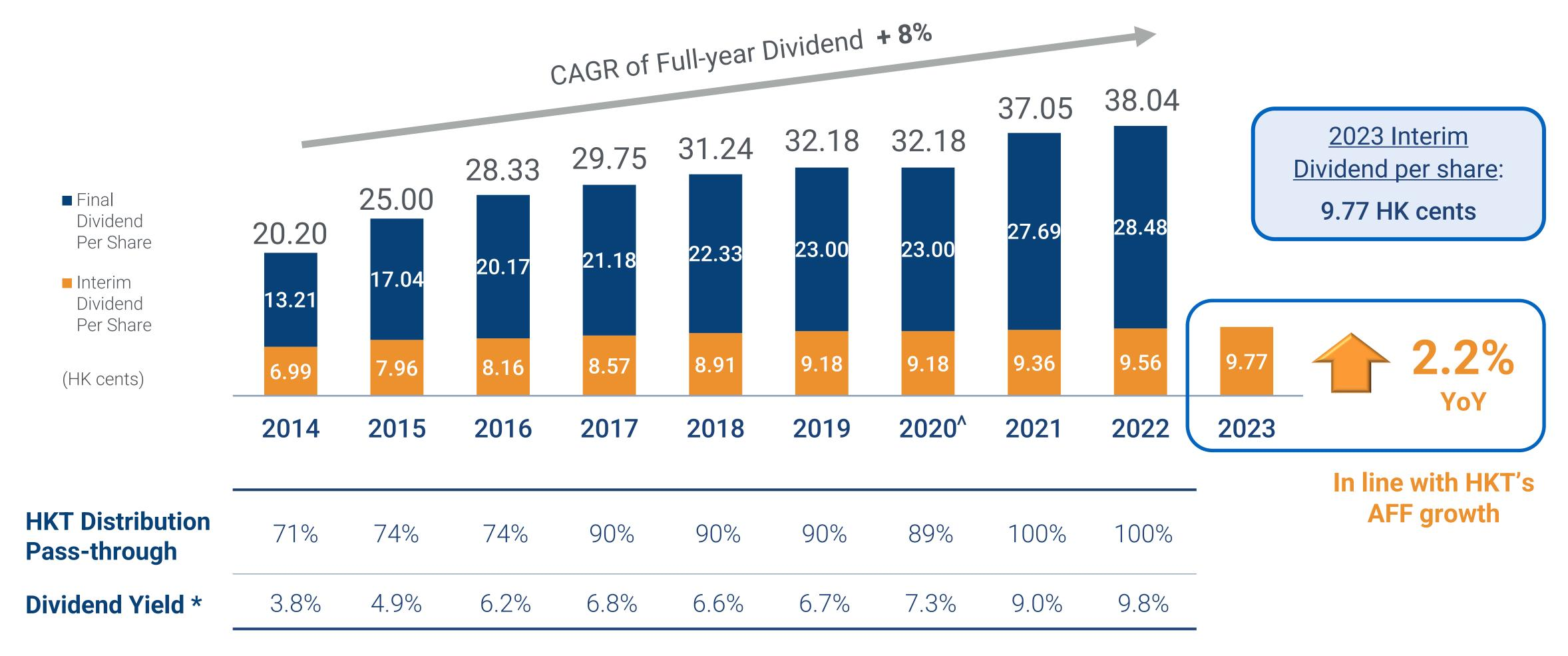


Diverse range of live performances and events including:



- A spin-off from the popular non-scripted program, "Chill Club" series - "Chill Club: The Alternatives" concert in Hong Kong
- MIRROR fan club members; combined with online live streaming
- Return of the popular theatre play, "My Very Short Marriage (短暫的婚姻)", based on ViuTV's drama series

Dividend Underpinned by Business Resilience



^{*} Based on PCCW closing price on the annual results announcement date for each respective year

[^] Excluding special dividend in the form of distribution in specie of PCPD shares

Financial Overview

Marco Wong

Head of Investor Relations

Financial Highlights

(US\$ million)	H1'22	H1'23	% change	
Revenue (from continuing operations)	2,146	2,160	1%	
Revenue (from continuing operations) (excluding mobile product sales)	1,981	2,012	2%	
EBITDA (from continuing operations)	706	722	2 %	

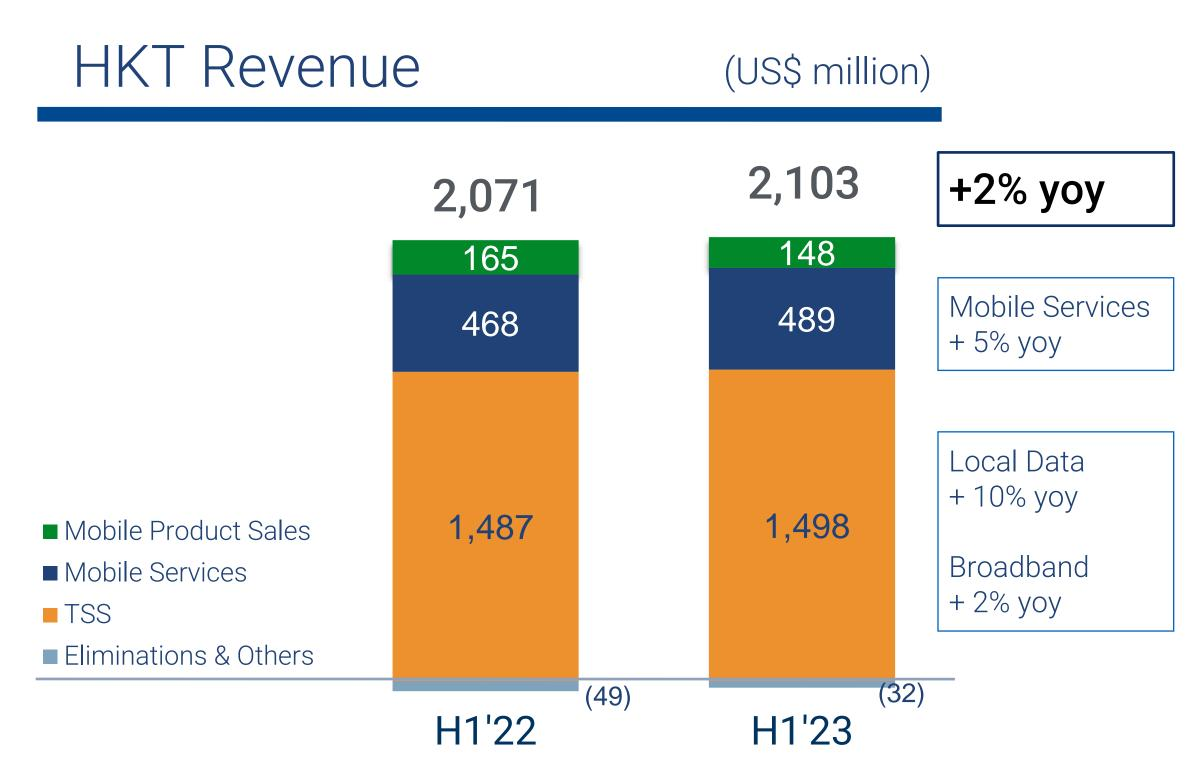
Revenue (US\$ million)	H1'22	H1'23 % chang	ge El
HKT	2,071	2,103 👚 2	%
OTT	101	124 👚 24	%
Free TV	50	50 1	%

EBITDA (US\$ million)	H1'22	H1'23 % change
HKT	748	770 👚 3%
OTT	2	21
Free TV	10	11 1 5%

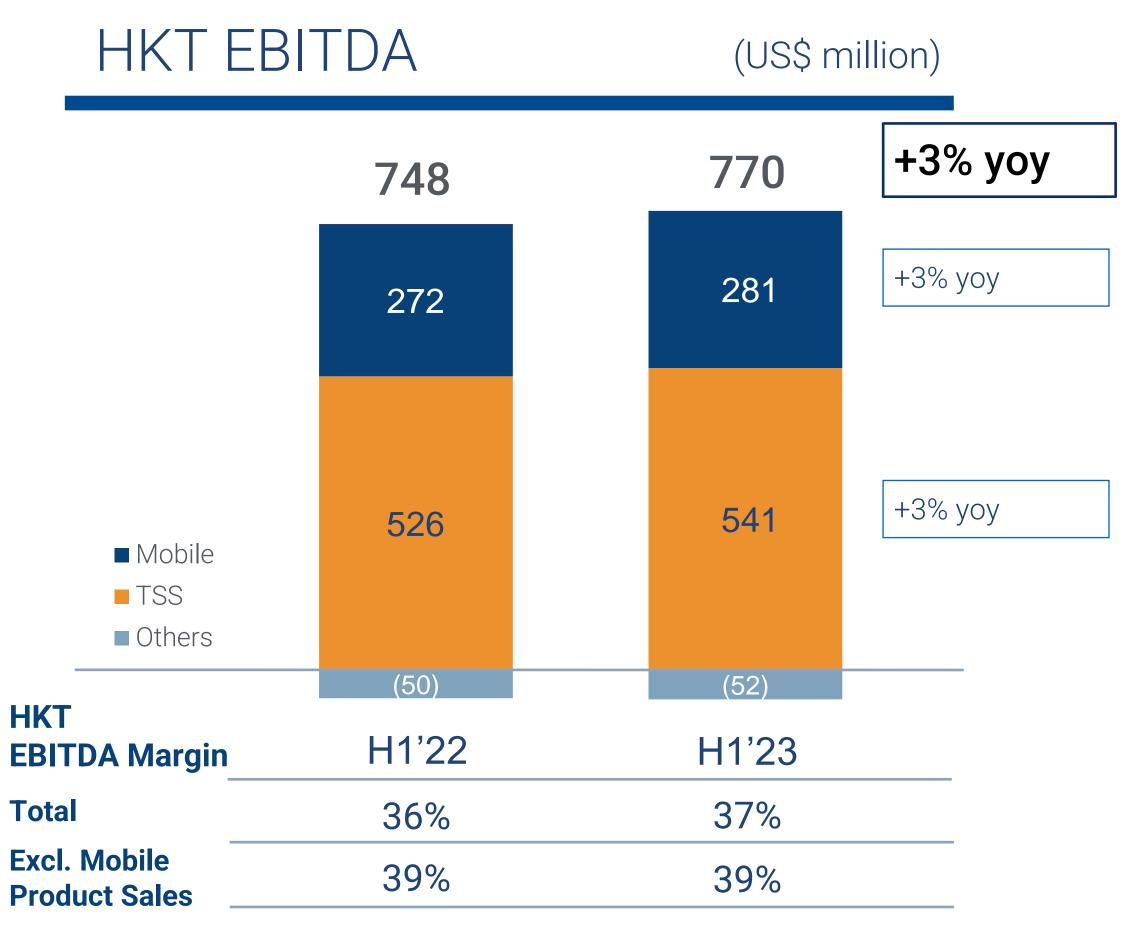


Resilient Performance with Growth in Mobile and TSS

Adjusted Funds Flow grew to US\$311 million Interim Distribution of 32.05 HK cents per SSU



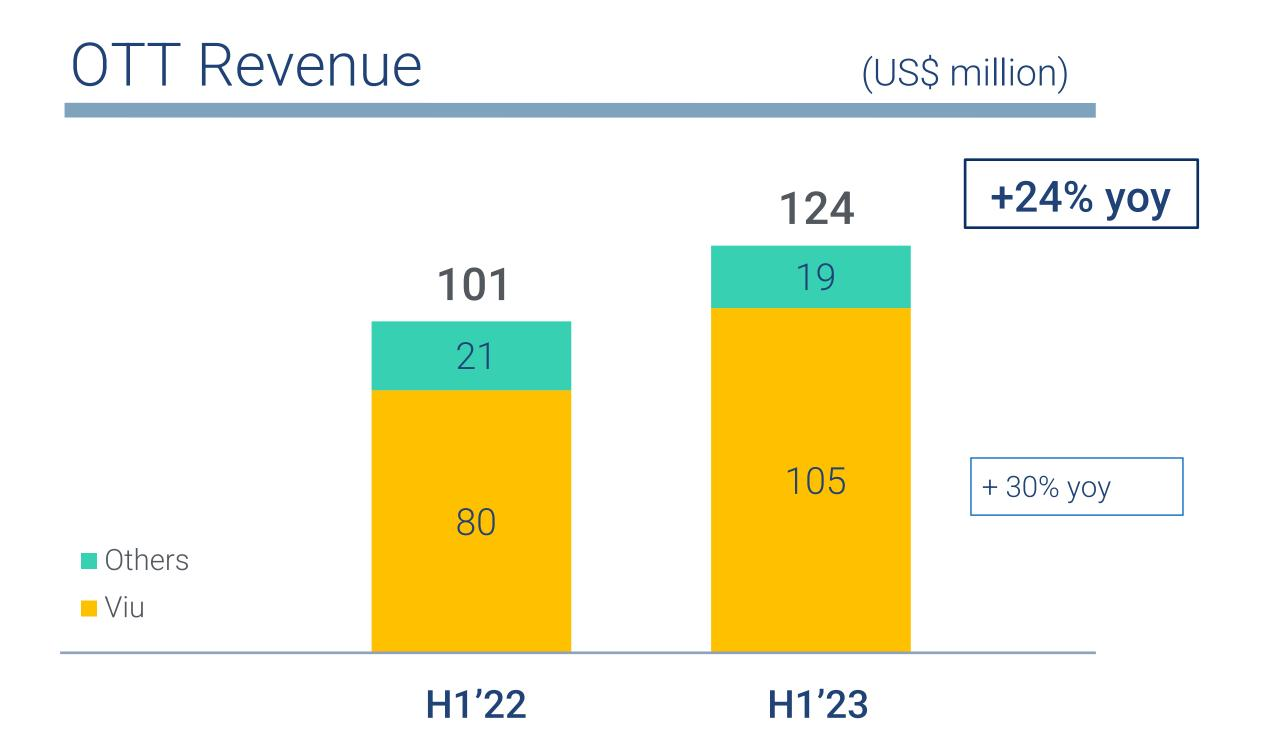
- Mobile services revenue grew by 5% with gradual recovery in roaming revenue and further 5G adoption
- Local data revenue increased by 10% driven by accelerated enterprise demand for our digital transformation solutions
- Broadband revenue grew 2% from ongoing demand for our highspeed, reliable fibre network



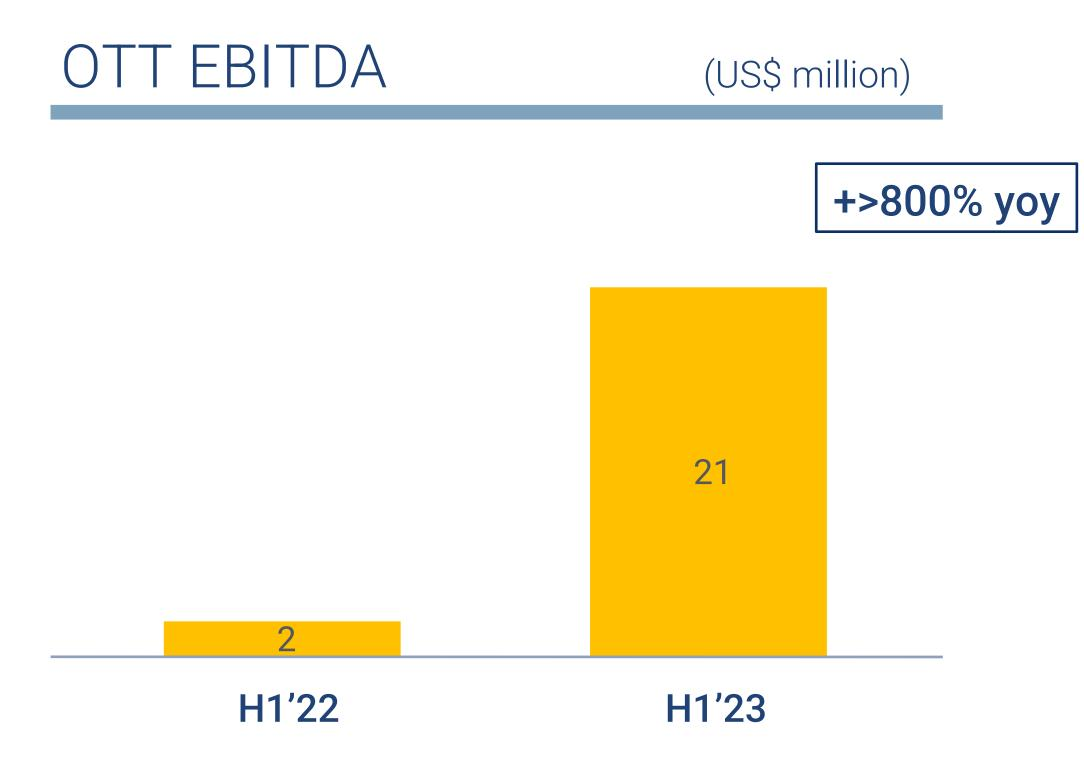
 EBITDA increased by 3% with margin improving to 37% as a result of enhanced operating efficiencies



Viu Demonstrating Operational Scale



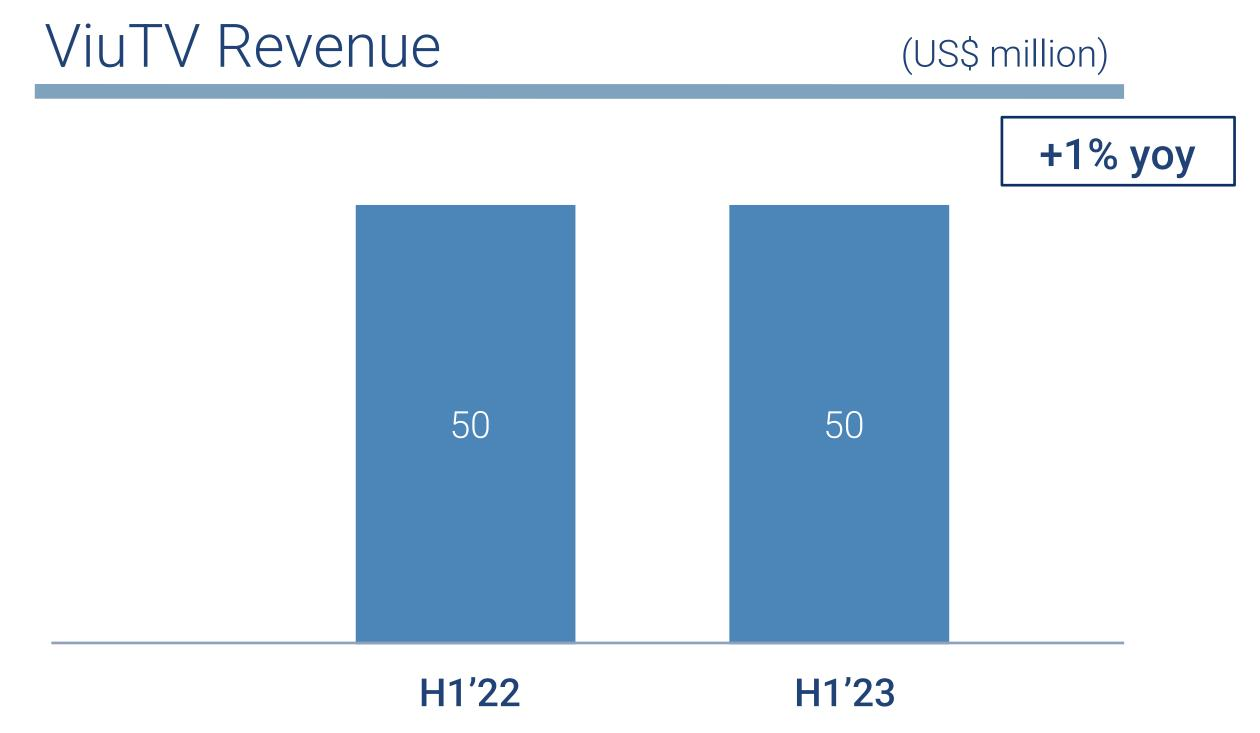
- Significant revenue growth of 24% underpinned by 30% growth in Viu
- Viu's paid subscribers and MAUs grew by 21% and 8% year-on-year respectively, due to appealing content, paywall strategy and new distribution partnerships
- Completed strategic partnership with CANAL+ to accelerate growth of Viu via aggregate investment of US\$300 million and strategic collaboration initiatives



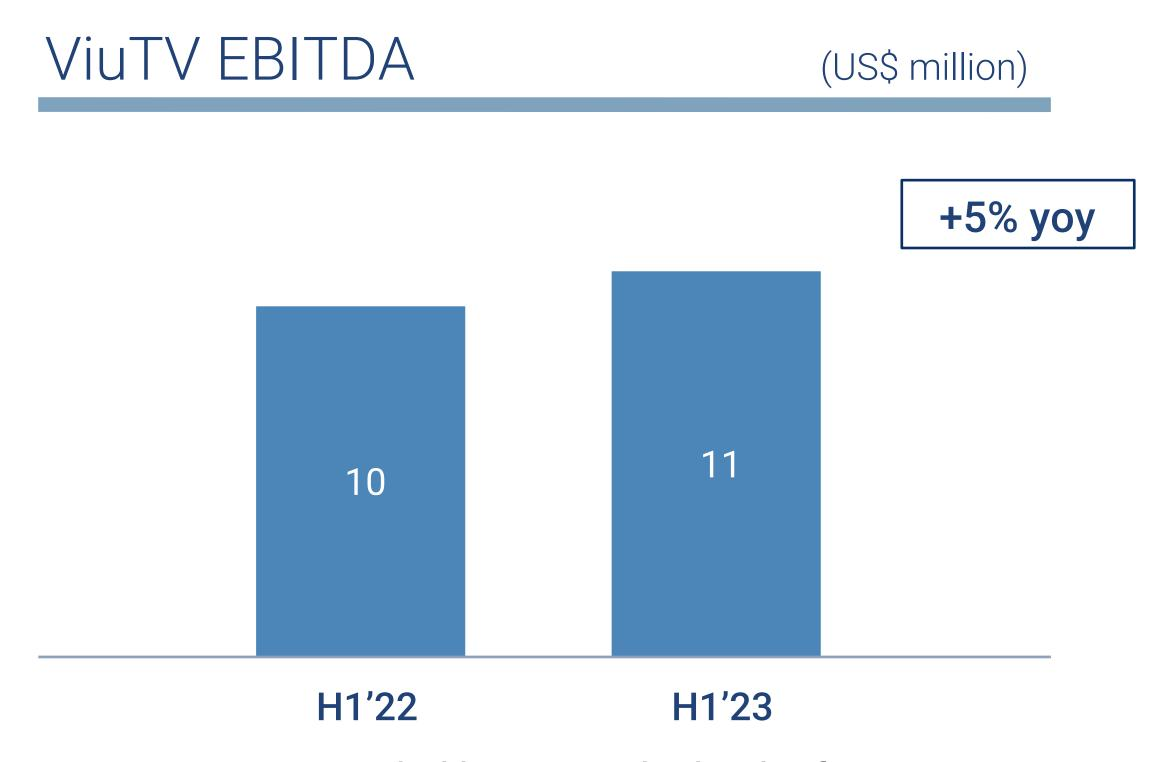
 With the enlarged revenue base, EBITDA was up more than ninefold year-on-year demonstrating the operating leverage of the business



Steady Performance with Strong 2H Content Line-Up

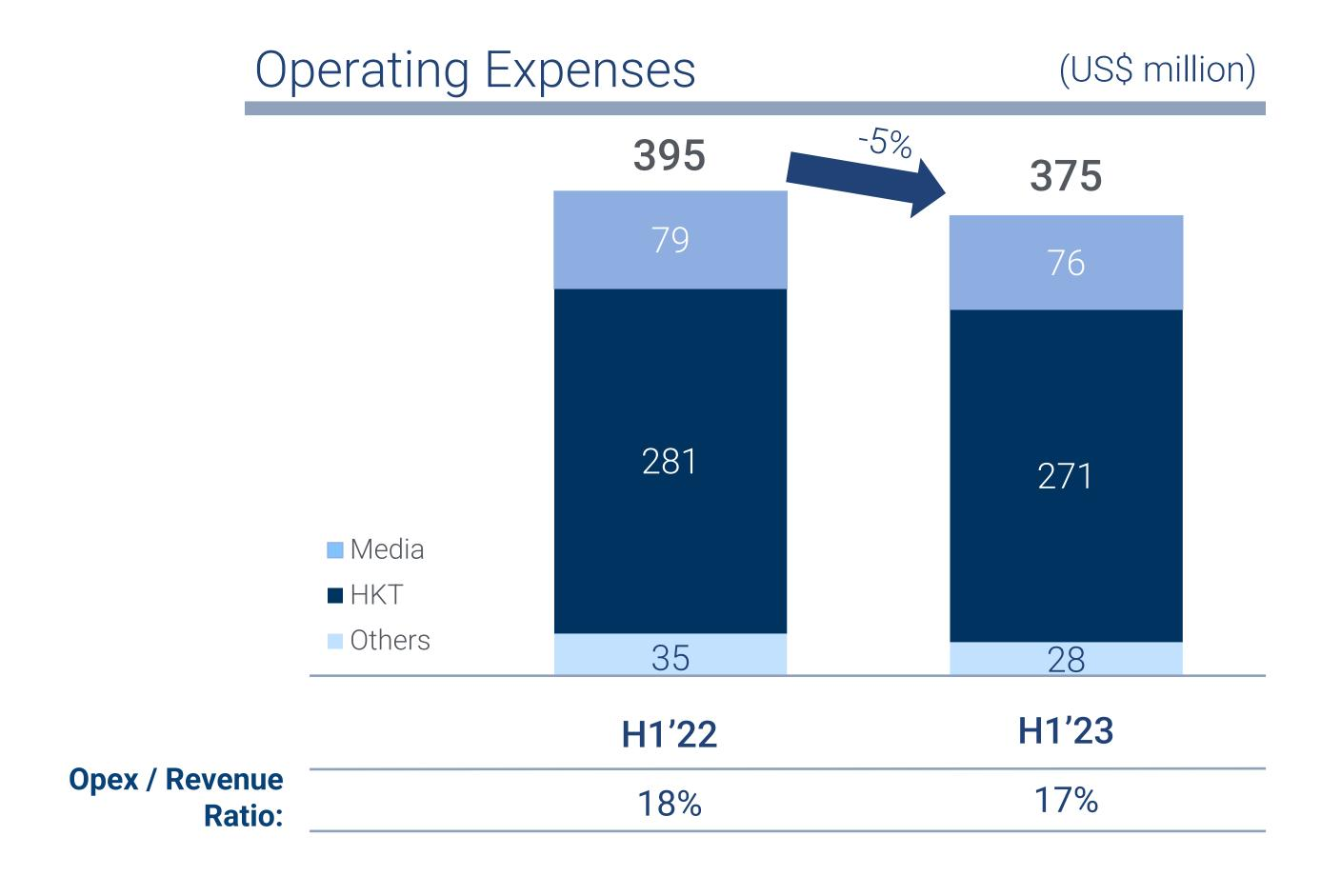


- Artiste management and event related revenues grew as our talent's involvement in films, music and endorsement opportunities increased
- Stable advertising revenue with ad spending continuing to shift to digital
- Strengthened engagement on digital platform with 14% increase to reach 3 million in registered digital members



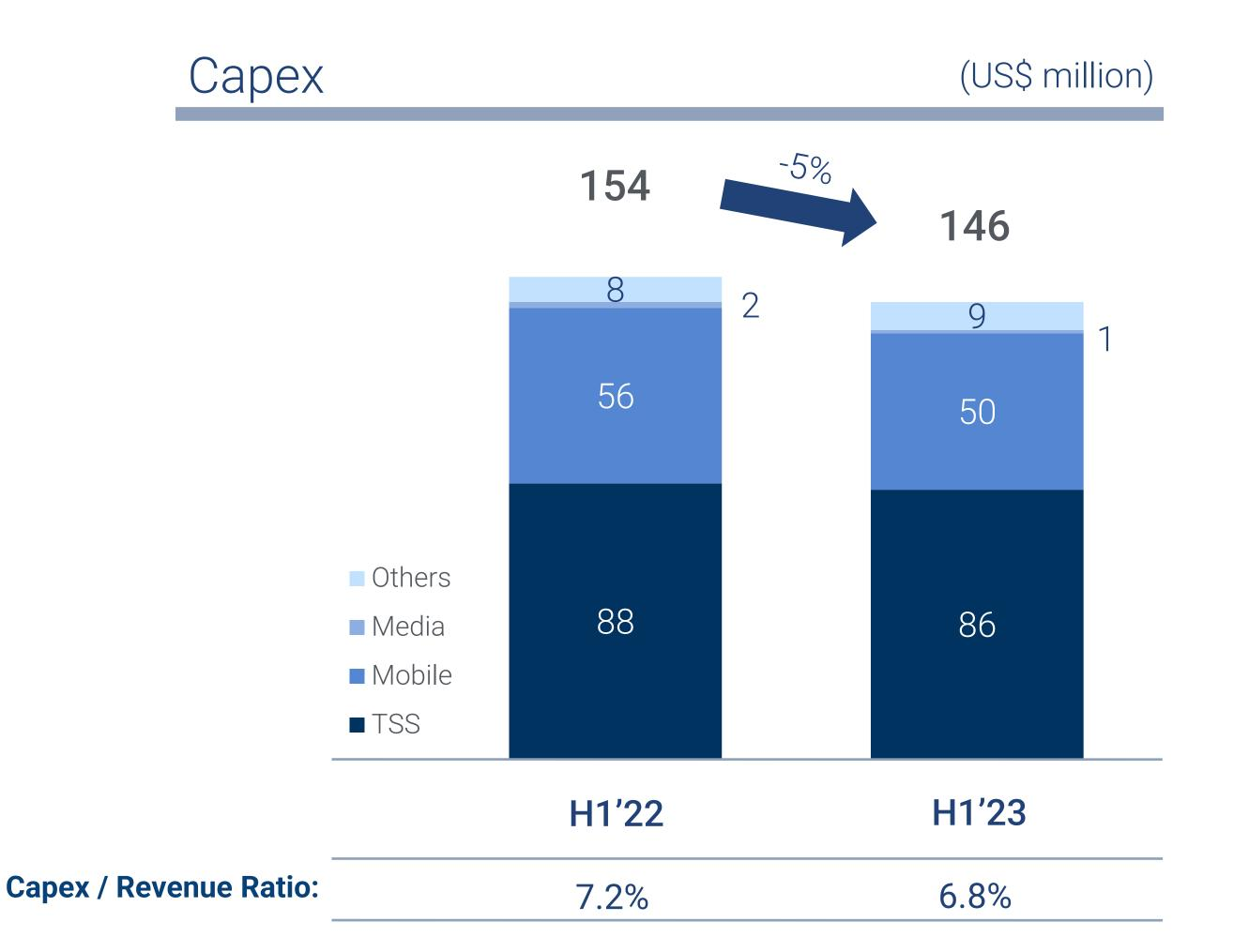
 EBITDA expanded by 5% on the back of savings in spending on publicity & promotions

Continued Efficiency Gains Across The Group



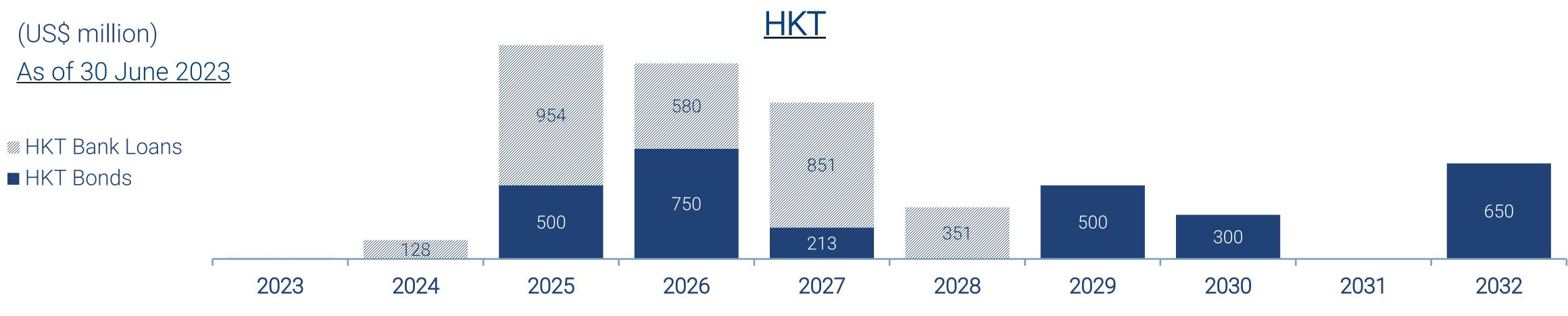
- Opex savings of 5% year on year with opex to revenue ratio improving to 17% from 18%
 largely due to improvement at HKT
- HKT opex declined by 4% with continued focus on operating efficiency
 - Digitalising business processes
 - Optimising O2O sales channels and retail footprint

Controlled Capex Spending to Meet Customer Demand



- Capex declined by 5% with the capex to revenue ratio further improving to 6.8%
- Mobile capex declined reflecting the completion of territory-wide 5G coverage rollout in 2022, with spending focused on capacity upgrades and indoor coverage enhancement
- TSS capex dropped slightly with majority of the spending to support growing demand for our unique integrated fixed-mobile solutions including smart city solutions for enterprises
- Media capex declined marginally

Debt Maturity Profile



As of 30 June 2023

PCCW

- **PCCW Bank Loans**
- PCCW Bonds



- Current mix of floating and fixed rate debt approximately 50:50
- Effective interest rate was approximately 3.9%
- Average debt maturity of approximately 4 years

Healthy Liquidity

	As of Jun 2022		As of Jun 2023			
US\$ million	Gross Debt	Cash Balance ⁽⁵⁾	Undrawn Facilities	Gross Debt	Cash Balance ⁽⁵⁾	Undrawn Facilities
HKT	5,685	261	1,755	5,784	244	1,387
PCCW	722	113	711	831	85	1,269
Total	6,407	374	2,466	6,615	329	2,656
Gross Debt (1) / EBITDA (3)		4.20x			4.12x	
Net Debt (2) / EBITDA (4)		3.95x			3.92x	

⁽¹⁾ Gross debt refers to the principal amount of short-term and long-term borrowings

⁽²⁾ Net debt refers to the principal amount of short-term and long-term borrowings minus cash balance

⁽³⁾ Based on gross debt as at period end divided by EBITDA from continuing operations for the 12-month period

⁽⁴⁾ Based on net debt as at period end divided by EBITDA from continuing operations for the 12-month period

⁽⁵⁾ Includes short-term deposits

⁽⁶⁾ US\$750 million perpetual capital securities are classified as equity